





HIGHER STANDARDS

Reach even higher standards of performance, reliability, efficiency, comfort and safety with our very first diesel telescopic boom platform, the T65D. Powered by our award-winning JCB 444 ECOMAX engine and boasting a 1000lbs restricted and 661lbs unrestricted basket capacity, the T65D is designed to give you greater power, strength and control.







HIGHER STANDARDS OF RELIABILITY

Our first ever diesel telescopic boom has a solid cast counterweight, providing greater strength and stability to balance loads in the basket.

HIGHER STANDARDS OF EFFICIENCY

The new T65D is powered by our award-winning JCB ECOMAX 444 engine, renowned for its high torque, low revs and efficient fuel usage.





HIGHER STANDARDS OF COMFORT

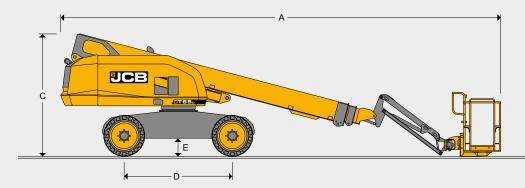
Intuitive controls, oscillating steering axle, improved joystick ergonomics and function speed control allow fatigue-free, productive working at height.

HIGHER STANDARDS OF SAFETY

Enhanced safety features, including a secondary guarding system, defend against overhead crush hazards, protecting the operator at all times.



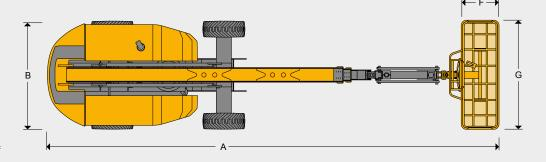
DIMENSIONS



DIMENSIONS			
Α	Length (stowed)	ft-in (m)	33-1 (10.08)
В	Width (stowed)	ft-in (m)	7-10 (2.40)
С	Height (stowed)	ft-in (m)	9-3 (2.81)
D	Wheelbase	ft-in (m)	8-2 (2.49)
Е	Ground clearance	in (m)	14.2 (0.36)
F	Platform length	ft-in (m)	8-0 (2.43)
G	Platform width	ft-in (m)	2-9 (0.84)
	Number of access doors/rails		3
	Weight	lbs (kg)	27.899 (12,655)
	Tail swing	ft-in (m)	4-4 (1.33)
	Jib length	ft-in (m)	5-0 (1.53)
	Jib range	degrees	135

PERFORMANCE		
Platform occupants		3
Platform capacity		
Unrestricted	lbs (kg)	661 (300)
Restricted	lbs (kg)	1000 (454)
Platform rotation	degrees	180
Machine rotation	degrees	360
Operating temperature	°F (°C)	-4 to 114.8 (-20 to + 46)

TYRES	
Туре	Foam Filled OTR Outrigger
Size	355/55D625

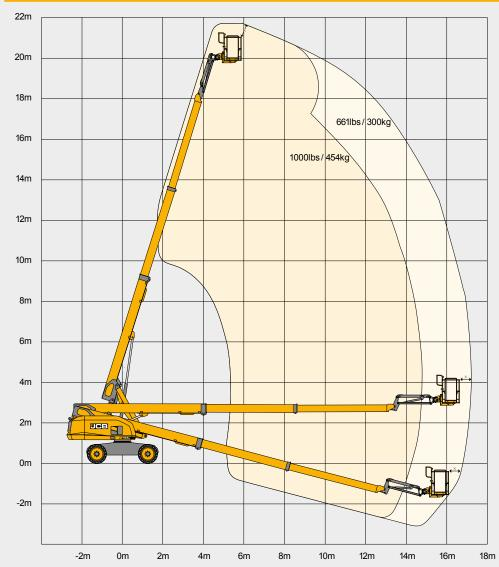


ENGINE		
Make		JCB ECOMAX
Emissions		T4 Final
Model		444
Power	hp (kW)	74 (55)
Rated speed	RPM	2200
Fuel tank capacity	US Gal (L)	33 (125)
Hydraulic reservoir	US Gal (L)	39.6 (150)

DRIVELINE		
Drive type		4WD
Steering type		2WS
Max. driving speed (stowed)	mph (km/h)	4.5 (7.2)
Max. driving speed (raised)	mph (km/h)	0.68 (1.1)
Gradeability (stowed)	%	40
Axle oscillation	degrees	10

ELECTRICS		
System voltage	V	12
Battery manufacturer		JCB Powermaster
Battery size	Ah	110
Number of batteries		2

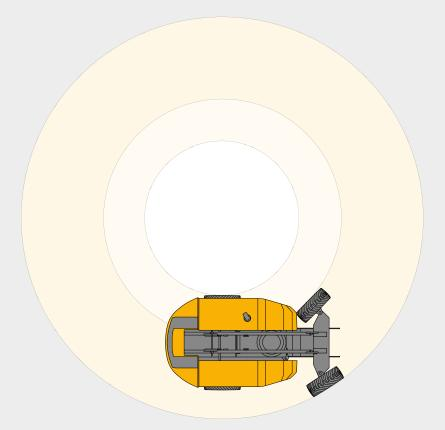
LIFT PERFORMANCE



X = Working envelope

Туре		Straight	
Max. platform height	ft-in (m)	65-4 (19.92)	
Max. working height	ft-in (m)	71-11 (21.92)	
Max. horizontal outreach	ft-in (m)	56-6 (17.22)	
Below level	ft-in (m)	10-2 (3.10)	

TURNING CIRCLE



Turning radius (inside)	ft-in (m)	9-10 (3)
Turning radius (outside)	ft-in (m)	16-9 (5.1)

+

+

FEATURES	
Dual zone operating envelope - maximum 1000 lb (450 kg)	Rotatable engine tray (40 degree opening)
5 inch. LCD information touch screen – base and platform	4WD and 2-wheel steer
Primary crush protection	JCB ECOMAX engine – Model 444, T4F
Tool tray in platform	Oscillating front axle
2 USB power outlets	Rough terrain high grip tyres (foam filled)
8 foot platform with 3-way entry points	Soft weatherproof platform control panel cover
3-piece replaceable bolt-on floor tray	Pipe carrier kit
Power to platform (110V)	Welder ready kit inc. 7.5kW generator
External electrical battery isolation switch	Turf tires (foam filled)
Emergency lowering function	Custom paint
Full LiveLink telematics with 5-year subscription	• STANDARD •
Motion alarm – white noise	• OPTIONAL +







ONE COMPANY, OVER 300 MACHINES.

Your nearest JCB dealer

ACCESS BOOM T65D

Max platform height: 65ft 4in Max platform capacity: 1000lbs Max platform reach: 56ft 6in

JCB Sales, 2000 Bamford Blvd, Pooler, GA 31322 Tel: +1 912-447-2000 Email: salesinfo@jcb.com

Download the very latest information on this product range at: www.jcb.com

©2024 JCB Sales. All rights reserved. No part of this publication may be reproduced, stored in a retrieval system, or transmitted in any form or by any other means, electronic, mechanical, photocopying or otherwise, without prior permission from JCB Sales. All references in this publication to operating weights, sizes, capacities and other performance measurements are provided for guidance only and may vary dependant upon the exact specification of machine. They should not therefore be relied upon in relation to suitability for a particular application. Guidance and advice should always be sought from your JCB Dealer. JCB reserves the right to change specifications without notice. Illustrations and specifications shown may include optional equipment and accessories. The JCB logo is a registered trademark of J C Bamford Excavators Ltd.

